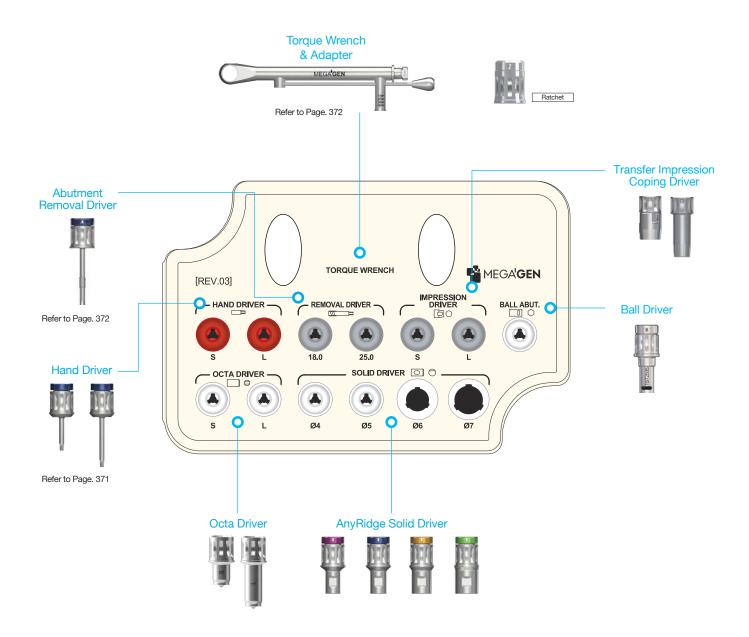
## **III. AnyRidge Prosthetic Kit**



A kit with all kinds of driver that are needed for prosthetics.



## Prosthetic Kit Components

### Solid Driver

- For the delivery of Solid Abutments.
- Color coded for different profile diameters. (Ø4-magenta, Ø5-blue, Ø6-yellow, Ø7-green)
- Two different heights. (8.5 / 13.5mm)
- Directly connectable to Torque Wrench.

Solid Abutment Profile Diameter	Length(mm)	Ref.C
Q.4	8.5	TANSDS400
Ø4	13.5	*TANSDL400
Ø5	8.5	TANSDS500
Ø5	13.5	*TANSDL500
Ø6.	8.5	TANSDS600
Ø6	13.5	*TANSDL600
Ø7	8.5	TANSDS700
	13.5	*TANSDL700



(\*) Separate sales item.

#### Octa Driver

- For seating of the Octa Abutment into the fixture.
- Can also be connected to Torque Wrench.

Length (mm)	Ref.C
7	MOD300S
13	MOD300L



### **Ball Driver**

- $\bullet\,$  For seating of the Ball Abutment into the fixture.
- Can connect to a Handpiece, Ratchet or Torque Wrench.
- · Available in long and short.

Туре	Ref.c
*Handpiece Connector(Short)	TBH250S
*Handpiece Connector(Long)	TBH250L
*Ratchet Connector(Short)	TBR250S
*Ratchet Connector(Long)	TBR250L
Toque Driver(Short)	TBT250S
*Toque Driver(Long)	TBT250L

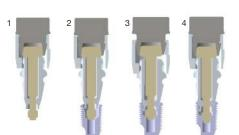
(\*) Separate sales item.



# Impression Coping Driver (Transfer)


- · For transfer type of Impression Coping.
- Works with friction only.
- Small but powerful grip.

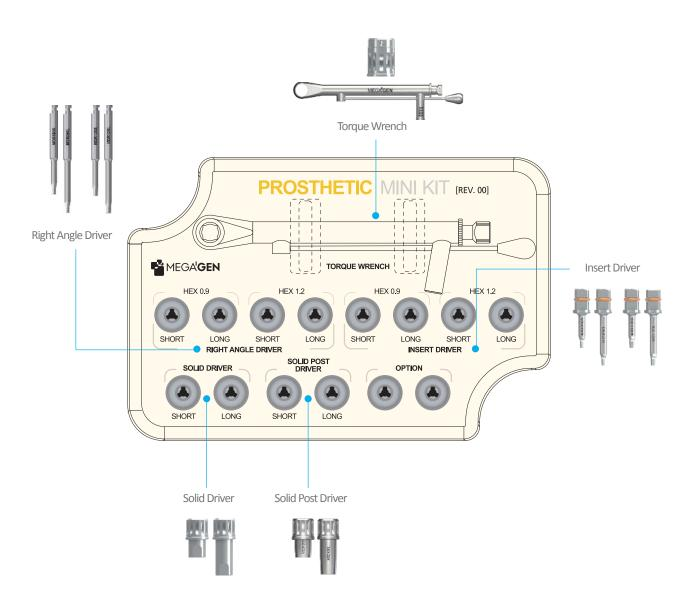
Туре	Ref.C
For Two piece impression Coping	TCMID
For One piece impression Coping	TCMIDE



- 1. Connect Impression Coping and Impression Driver together
- 2. Adjust Connection with a Fixture by turning a Holder clockwise.
- 3. Push the Holder and put the Impression Coping into the Fixture.
- 4. Turn the Driver clockwise to ensure connection of the Impression Coping and Fixture.

# IV. AnyOne Prosthetic Kit External / Onestage






### Prosthetic kit Components

### Right Angle Driver (hex 0.9)

- Can be engaged with Cover Screws, Abutment Screws and Healing Abutment
- Hex tip has been designed to stand Torque force of 35~45 Ncm
- Used for AnyOne External

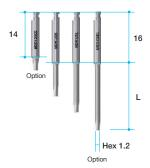
Length(mm)	Туре	Ref.C
4	*Ultra-short	MDR090SS
10	Short	MDR090S
15	Long	MDR090L



### Right Angle Driver (hex 1.2)

- Can be engaged with Cover Screws, Abutment Screws and Healing Abutment
- Hex tip has been designed to stand Torque force of 35~45 Ncm
- Used for AnyOne Internal & External

Length(mm)	Туре	Ref.C
4	*Ultra-short	MDR120SS
10	Short	MDR120S
15	Long	MDR120L
20	*Extra Long	MDR120EL



### Insert Driver (hex 0.9)

- Can be engaged with Cover Screws, Abutment Screws and Healing Abutment
- Hex tip has been designed to stand Torque force of 35~45 Ncm


Length(mm)	Туре	Ref.C
10	Short	MID090S
15	Long	MID090L



### Insert Driver (hex 1.2)

- Can be engaged with Cover Screws, Abutment Screws and Healing Abutment
- $\bullet$  Hex tip has been designed to stand Torque force of 35~45 Ncm

Length(mm)	Туре	Ref.C
10	Short	MID120S
15	Long	MID120L



### Solid Driver

- Can be engaged with Solid Abutment
- Connected to Torque Wrench as well
- Offers various options of Length (6mm / 12mm)

Diameter	Length(mm)	Туре	Ref.C
Ø3.4	6	Short	MSD300S
	12	Long	MSD300L



### Solid Post Driver

- · Can be engaged with Solid Abutment
- Connected to Torque Wrench as well
- Offers various options of Length (6mm / 12mm)

Diameter	Length(mm)	Туре	Ref.C
Ø4.3	6	Short	MSD430S
	12	Long	MSD430L

